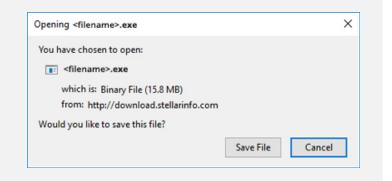


Stellar OLM TO PST Converter

Steps to Install

Step 1

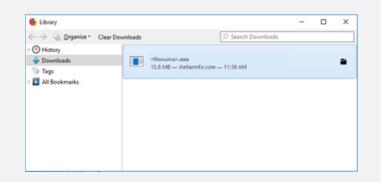
When Opening Dialog Box Appears Click Save File



Step 2

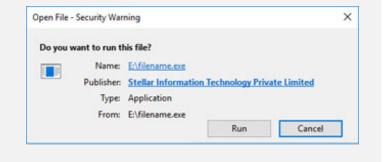
When Downloads Windows Appears

Double-Click the File



Step 3

When Security Warning Dialog Box Appears, Click Run



System Requirements:

Processor: Pentium Class

Operating Systems: Windows 11, 10, 8.1, 8 & 7