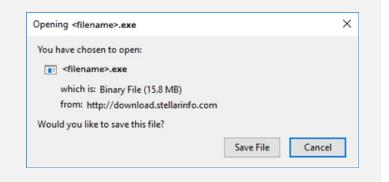


Stellar Data Recovery for Mac

Steps to Install

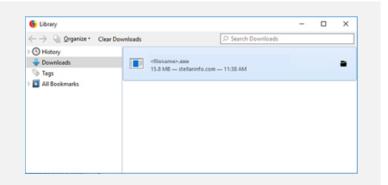
Step 1 When Opening Dialog Box Appears Click Save File



Step 2

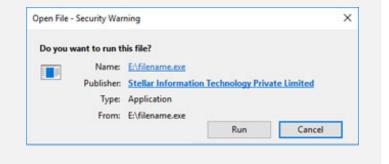
When Downloads Windows Appears

Double-Click the File



Step 3

When Security Warning Dialog Box Appears, Click Run



System Requirements:

Processor: Intel-compatible (x86, x64)

Operating Systems: macOS Monterey 12, Big Sur 11, Catalina 10.15, 10.14, 10.13, 10.12 & 10.11